SS&C EZE Eze Investment Suite 2023.4

Update Tour

SS<mark>&</mark>C | EZE

All you can wish four.

There are no magic lamps, bottled genies, or golden geese here, just the SS&C Eze team working as hard as you do to bring you the best tools whether you're front, middle, or back office! Appropriate then that this release features exciting new enhancements for Eze EMS, Eze OMS, and back for more: Eze PMA.

What is waiting for you in dot four? Eze EMS is keeping the hot buttons hot with the **Bump Down Volume Hot Buttons**. In Eze OMS we shed some light (or turn down the lights) with our new **Light and Dark Modes**! When it comes to Eze PMA, Trial Balances are so yesterday with the new **General Ledger Reports**, giving you even better insights into your ledger data!

Let's dive in!

Eze EMS 2023.4 Precision.



Why throw everything at the wall and hope something sticks when you can get exactly what you need, where you need it? Between Eze EMS 2022.4 helping you make sure your internal crossing orders are correctly recorded, precisely set hot buttons changing your order volume as fast as the market moves or finding just that account without the scrolling, see how this release let's you hit your targets with precision.

📃 On Your Own Time

Don't let wires get crossed when working with internal crossing orders.

Busy cities aren't the only places with busy crossings, internal crossing orders can have a lot going on too! We know sometimes you need manually indicate the time an internal cross happened to ensure your record keeping keeps up with true activity.

Starting with Eze EMS 2023.4 sell-side clients can specify the time an order crossing occurred directly through the Enter Order screen – take care of it all in one place so you can keep your focus on the market, not extra administrative upkeep.

Bump Up Down the Volume

We all like it when things go up. More is usually better...up until it isn't. That's why we made it just as easy to lower your price or volume as it is to raise it.

Bump Price/Volume								
✓ Price Delta	☑ Trade Size Parameters							
Bump Price Relative	O Percent of Ticket							
T OBetter Worse	Bump Quantity (+/-)							
	Original Quantity: 500 Effective Quantity: 600							
Absolute Price Applys to								
O Buy:	O Sells Both/Either OK Cancel							

It's back for more: hot buttons. Versatile and most importantly, quick. This release of Eze EMS brings the ability to configure your hot buttons to accept negative bump quantities or negative percent of ticket values when configuring Bump Price/Volume functionality.

Want to quickly be able to lower your trade size by 10% of the remaining order quantity? Easy. Lower your volume by 100? Done. Reduce the ticket by 5% of the target? We're sure you get the picture.

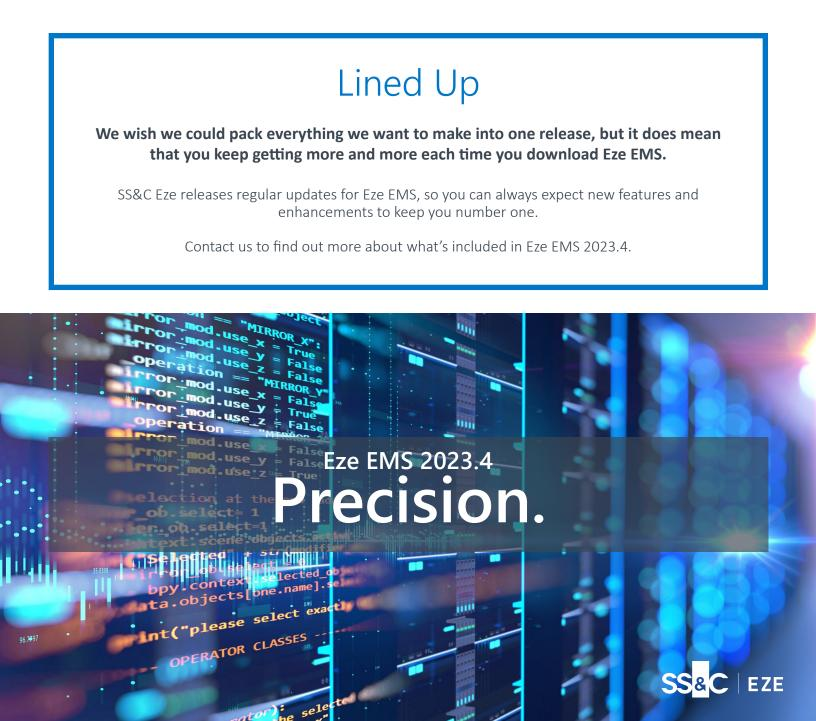


Free Text Filters For All

Market Maker and Market Minder is where you live, so it's always good news when a new feature arrives.

Toggle between accounts without changing order forms all with the power of your...keyboard? Don't worry we haven't completely lost it, just start typing the name of the account you want to switch to in your order form and Eze EMS displays a list of accounts for you to choose from. Now you've switched to the other account without any additional hassle.

What's the catch? No catch, all you need to do is upgrade to Eze EMS 2023.4 and select Allow Type Ahead for Account Selection in your Order Entry Properties and you are free for free text to select accounts.



Eze OMS 2023.4 You Choose.



We give you options, you get the choice.

Whether it's dark or light modes, building compliance rules, or any of the other highly configurable aspects of Eze OMS, you know you have the order management system configured for your needs so when you need to make the big choices, you're ready. While you try to decide if you want your Eze OMS light or dark, take a look through our features here and see what waits when you choose to upgrade to Eze OMS 2023.4!

Let There Be Light (and Dark)

Some like it light, some like it dark, either way the choice is yours in Eze OMS.

🥶 C	rder Manag	ement Syst	tem									Order Mai	nagemen	t Syste	em							
	View T	rade Dest	tination	Price Allo	ocation AddC	Ons	Б	ternal Reports	s Histor	y Tradin	File	View	Trade	Desti	ination	Price Allo	ation Add	Ons	External	Report	s Histor	y Tra
Anal	ytics Workr	oom									An	alytics Wo	orkroom									
Blott	er FX Work	space Anal	lytics Wor	kroom Repo D	leal Manager Li	ist Tra	ader	Allocation Au	idit Trail R	teminders	Blo	tter FX W	Vorkspace	Analy	tics Work	room Repo De	al Manager U	ist Tra	der Allo	cation A	udit Trail 🛛 R	Reminders
	PL*		PLBPs	LongPL*	Short	tPL*		Exposure	•	LongEx					PLBPs	LongPL*	Shor	tPL*		Exposure	•	Long
\mathbf{T}	281,362,41	4 1	1,078	1 792,083,2	273 🕹 -510	,720,	,859	746,270,95	58	1,267,1	1	281,52	4,482	<u>↑</u> 1,		792,246,57	19 🤟 -510	,722,0	97	746,433,0	26	1,26
	est Worst est Long	Portfoli			Currency: USD) ~][;		국 <all< th=""><th>> • D: 🚰 <al< th=""><th></th><th>Best Worst Best Long</th><th></th><th></th><th>: 🚰 < : 🚰 <!--</th--><th></th><th>Currency: USI</th><th></th><th>• : Best</th><th></th><th>: 🖄 <all< th=""><th></th></all<></th></th></al<></th></all<>	> • D: 🚰 <al< th=""><th></th><th>Best Worst Best Long</th><th></th><th></th><th>: 🚰 < : 🚰 <!--</th--><th></th><th>Currency: USI</th><th></th><th>• : Best</th><th></th><th>: 🖄 <all< th=""><th></th></all<></th></th></al<>		Best Worst Best Long			: 🚰 < : 🚰 </th <th></th> <th>Currency: USI</th> <th></th> <th>• : Best</th> <th></th> <th>: 🖄 <all< th=""><th></th></all<></th>		Currency: USI		• : Best		: 🖄 <all< th=""><th></th></all<>	
	Symbol		PosTyp		StartPrc*		F	Symbol		PosType		Symbol		Net	PosType	Local	StartPrc*		Sy	mbol	Net	PosTyp
•	AAPL	125,606	Long	USD	100.00	-	F	AAPL	-100,001	Short	→	AAPL	12	5,606	Long	USD	100.00	-	→ AA	PL	-100,001	Short
[ALB	5,000	Long	USD	0.00			BA	-1,000	Short				5,000	Long				BA			Short
	BA	1,000	Long	USD	10.00			BBY	-10,000	Short				1,000	Long		10.00		88		-10,000	
	BAC	34,557	Long	USD	14.76		11	CMG	-10	Short		BAC		4,557			14.76		CIV			Short
	BARC LN	1,000	Long	GBP	18.14			CTL	-500	Short		BARC LN		1,000		GBP	18.14					Short
	CAT	334,400	Long	USD	18.15			LUV	-100	Short		CAT	33	4,400		USD	18.15					Short
	CMG	100	Long	USD	10.00			PEP	-10	Short		CMG			Long	USD	10.00		PE	P		Short
											4								•			
V	Vorst Long	Portfo	lio: 🖻	<all> +</all>		-		Worst Short	Portfo	lio: 陼 🗸	1.1	Worst Lon	1g 🖿	Portfoli	io: 🚰 -	ALL> -			: Wo	rst Short	Portfo	lio: 📬
									-													_

Major changes are underway to improve the look and feel of Eze OMS. To start, you can now apply Light and Dark themes and updated icons to a subset of Eze OMS components, including the Trade Blotter, Analytics workrooms, trade tickets, and more. See the 2023.4 release notes for a full list of available components, and more detail about how to update the themes.

Light and Dark theme functionality will be expanded to more components in upcoming releases, and is only the start of a multi-release effort to improve the appearance of Eze OMS. Keep your eye on the release notes, because we have big things in store.

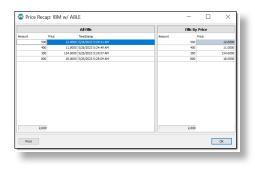


Condense rule sets and more efficiently manage portfolio-level violation conditions with improved functionality around alert thresholds, messages and more!

While the name of the game is simplifying and consolidating your portfolio-level rule sets, the level of configuration is as powerful as you've come to expect from Eze OMS. Ask your client service representative for a copy of the Eze OMS 2023.4 Release Notes for in-depth information about new fields and how to test new conditions before putting them into real world use!

Something Just For You. And you too.

We didn't forget about you either. There's something in Eze OMS 2023.4 for everyone.



There's plenty more in Eze OMS 2023.4, including a performance improvement for Analytics and Modeling sorting, grouping, and filtering updates, the ability to process Repo trades via FIX, and updated Execution History and Price Recap windows.

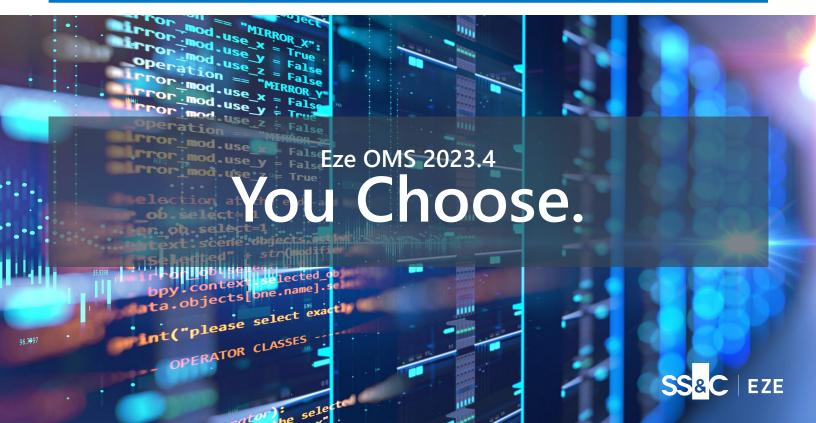
We haven't forgotten about our API users! We have a handful of exciting updates, from new APIs, new methods for pre-existing APIs, and APIs available via CloudLink for Genesis Integration.

An Easy Choice

Life is full of choices, but you can rest easy that you chose Eze OMS for your order management needs, especially given all the features that we keep building for you.

SS&C Eze releases regular updates for Eze OMS so we can continue to offer you new features and enhancements without the long wait.

Contact us for the complete release notes for 2023.4!



Eze PMA 2023.4 Know.



Information to stay on top of your performance.

It's said that "knowledge is power" and we couldn't agree more. Eze PMA is here to give you all the information you need to understand your current situation so you can act on it. Whether it's through new reports with more in-depth information, additional calculations for your transactions or making it easier to manage your data, Eze PMA 2023.4 is the perfect power play for information.

General Ledger Reporting for Duty

When a Trial Balance just isn't enough, call our new General Ledger Report into the fray!

We know how important your Trial Balance is – it's what makes your credits and debits go round (or rather make sure your credits and debits match your accounting numbers) but we know sometimes you need more data from your ledger accounts.

With the General Ledger Report you can now see opening and closing balancing of a given period for every ledger account in your balance sheet and drill-down into changes occurring between the opening and closing balances.

letings + -	 General Lodger (1) Tell 20 – 28 	110 10 1						
Balles Dates B1 Feb 23 - 28 Feb 23 Catalant 28 Res 23 S2/S2-88 Values	fund + Nameral +	lesur bergter	· (margin					
Prencial Data #1 Feb 20 - 3# Feb 29 # Catalogn Tot Range	Trade Details	le fendo						
	108 *	Date	the linear the	Talk Dy	410	the trig faile or	Alley	tuding balance
	- Fund Fund G, Test					9496		
	· Informati Balance III	and i					10,000,00	41,740,95
	· Arrent Depription		6.60					
	 Account Inscription 		15400	15.40	300			
	· Account Description	Account Description Route - Long - Fundments (pl sain/tex- Account Description Could being - Call or Next						400
	· Annual Description							APRIL 1918
	1 Annual Description	re leafe laine .		104				
	 Account Description 		1,000,000000	0.00	1.000,000.00			
	· Account theorights	et Spilly-Long-	manifester (198			4,0000	12300.00	16,520.0
	· Description to	mpany#				4,00000	10,000.00	14,000
	 Description M 	TA NATIONAL P	IC IS A MITTERS	THE REAL PROPERTY AND			2,500.00	1,0000
		P 745-2625		0.652	.41	4.00	1,586.08	1,599,08
		d8.fvp.3623		0.612	-	6.00	1.000.00	1,000.00
	 Account Description 			Gal VI. AN		-1.000400	40,016,80	44,04308
	 Assessed Description 					1,006.01		UNET
	 Assessed Description 						1,000,000,00	13.000,000,00
	· _ · Deservert income State					0.00	-41,086,90	-11,0000
	 Account Description 					0.00	1.80	1.0
	 Association 	en Bunda interneti	Paral and Band			0406	1.19	877
	· Annual Description	en Bende internet	lok book			9496	4.00	
	 Account Description 	ry Basilond Burril	Americanius - Be	ala i		900	4.45	
	 Account Precipto 	rs Realized Invest	inert-61-Bends			000	-94.85	140
	 Assessed Description 	in Realized Incode	mettin dauly			0404	105.46	1000
	 Account Description 	es invested ber	d for orthogram	lamin		9400		
	 Account Description 	is iterafied by	arment 61. Bas			0.00	475,36	-475.04
	 Account Description 	es Constant les	statest \$1.5a			000	400%86	-0.000

Not only that, but it comes with the powerful,

flexible report filtering that you've come to expect from Eze PMA, so feel free to filter, group, and sort so you view the data you need! With transaction details (such as date, amount, associated account, and description) for each entry, you now have an even better tool for making sure your financial records are exactly what they should be.

Their Gain/Loss is your FX Gain/Loss

While CFDs may have swapped their name to Swap, what happens when you create a Swap trade in Eze PMA with a currency different from the fund currency?

It's simple: when your Swap trade is in the same currency as your fund currency, there's no need to report FX gain or loss because there's no currency exchange. As the question above asks: what happens when that's not the case. In Eze PMA 2023.4 we've added the ability to show FX gain and loss for cross currency swaps in your P&L Reports, Performance Reports, and Start of Day (SoD) extracts. Be sure to check out the Eze PMA 2023.4 release notes to see how to turn this new setting on and the calculations added to make this happen!

Important Eze OMS/PMA Imports

There is so much to gain when you integrate your Eze OMS and Eze PMA instances, but if you frequently manage a lot of security imports, it might be too much of a good thing.

That's why we wanted to make it easier to manage your volume of imports so you can do even more, with less hassle. Eze PMA 2023.4 now features the ability to exclude expired securities and exclude inactive securities for the Eze OMS Security Importer and the Eze Core Security Import Functionality. Once activated you scan skip combing through the securities you don't need and focus on the active securities, secure in the knowledge that you are gaining even more from your Eze OMS/PMA integrated systems.

Accountable

We take our commitment to your back-office needs very seriously, which is why our teams keep building features to add even more value to your investment in Eze PMA.

SS&C Eze releases regular updates for Eze PMA so we can continue to offer you new features and enhancements without the long wait.

Contact us for the complete release notes for 2023.4!

